Case-Based Meta-Prediction for Bioinformatics

Xi Yun¹, Susan L. Epstein^{1, 2}, Weiwei Han³, and Lei Xie^{1, 2}

Department of Computer Science

¹The Graduate Center and ²Hunter College of The City University of New York

New York, NY 10065 USA

³Key Laboratory for Molecular Enzymology and Engineering of Ministry of Education, Jilin University, Changchun 130023, P. R. China

xyun@gc.cuny.edu, susan.epstein@hunter.cuny.edu, weiweihan@jlu.edu.cn, lei.xie@hunter.cuny.edu

Abstract

Before laboratory testing, bioinformatics problems often require a machine-learned predictor to identify the most likely choices among a wealth of possibilities. Researchers may advocate different predictors for the same problem, none of which is best in all situations. This paper introduces a casebased meta-predictor that combines a set of elaborate, preexisting predictors to improve their accuracy on a difficult and important problem: protein-ligand docking. The method focuses on the reliability of its component predictors, and has broad potential applications in biology and chemistry. Despite noisy and biased input, the method outperforms its individual components on benchmark data. It provides a promising solution for the performance improvement of compound virtual screening, which would thereby reduce the time and cost of drug discovery.

Introduction

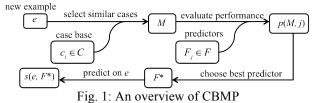
The wealth of possibilities to investigate during search often requires a *predictor*, an algorithm that identifies the most likely value or class for an example. Although many such predictors exist, typically no single one consistently outperforms all the others on a large, diverse set of benchmark examples. This issue is particularly serious in bioinformatics, where data is often noisy and biased. The thesis of this paper is that the close predictive accuracy of a single predictor on similar examples supports reasoning from a set of predictors about a new example. This paper introduces an approach based on case-based reasoning: CBMP (Case-Based Meta-Prediction). As in Figure 1, to predict on a new example, CBMP identifies the most similar cases among its benchmarks, and selects the predictor that performed best on them. The principal result reported here is that CBMP improves predictive accuracy on a challenging bioinformatics problem: protein-ligand docking.

A *meta-predictor* combines individual predictors to evaluate possibilities. Conventional bioinformatics metapredictors use *consensus scoring*, which averages scores on the new example from an ensemble of individual predictors or takes a majority vote among them (Charifson et al., 1999; Clark et al., 2002). Although consensus scoring seeks reliability, it ignores similarities between examples, as well as domain-specific and example-specific information about individual predictors. As a result, if most predictors are inaccurate on an example, consensus scoring is too, even if some predictor is highly reliable there. In contrast, CBMP gauges its ensemble of predictors on a feature-based set of cases similar to the new example.

CBMP was originally developed to expedite search on constraint satisfaction problems. The domain of investigation here, however, is prediction of protein-ligand interaction, an important but unsolved problem in bioinformatics (Huang and Zou, 2010). To the best of our knowledge, this is the first work that exploits case-based reasoning to combine multiple protein-ligand docking programs.

This paper makes two major contributions. First, it demonstrates that case-based reasoning improves the predictive accuracy of protein-ligand interaction on different receptors. This indicates its potential support for a broad range of bioinformatics applications. Second, it introduces a method to estimate the reliability of case-based prediction. Although the ability to report such reliability is essential for computational prediction in biological experiments, it is rarely available from bioinformatics methods.

The next section of this paper introduces relevant back-



Copyright © 2013, Association for the Advancement of Artificial Intelligence (www.aaai.org). All rights reserved.

ground on protein-ligand docking and case-based reasoning. Subsequent sections describe CBMP, evaluate its performance on different receptors, and discuss the results.

Background and Related Work

A *ligand* is a small molecule that can bind to a specific position (often an open cavity) in a protein. Protein-ligand interaction is the basis of many biological processes, and the central topic of rational drug design. Computational tools are critical to understanding molecular mechanisms such as protein-ligand interaction. These tools seek to reduce the time and cost required by laboratory experiments that search for a ligand for a receptor (Huang and Zou, 2010).

Protein-ligand docking (*PLD*) is a molecular modeling technique that evaluates a ligand's orientations and *conformations* (three-dimensional coordinates) when it is bound to a protein receptor or enzyme. For drug discovery, PLD supports virtual high-throughput screening (*VHTS*) on large libraries of available chemicals. Thousands of compounds may be tested in a single docking run (Morris et al., 1998; Trott and Olson, 2010; Zsoldos et al., 2006). Many PLD programs explore the search space of possible orientations and conformations to identify those with the strongest (i.e., minimal) total binding energy in a protein-ligand complex. Binding energy prediction thus is critical for PLD, but most PLD software does it poorly.

As a result, considerable effort has been devoted to the combination of multiple scoring functions for more reliable evaluation (Wang and Wang, 2001). These methods either average scores or take the majority opinion from a set of algorithms that predict the strength with which a protein will bind with a ligand. The success of typical consensus strategies in VHTS is marginal, as shown in our results.

Novel consensus scoring methods have been proposed for VHTS. A multistep procedure chained multiple virtual ligand-screening programs, and studied the impact on speed and accuracy (Miteva et al., 2005). A bootstrapbased consensus scoring method improved the performance of a single PLD scoring function (Fukunishi et al., 2008). That approach exploited ensemble learning to combine multiple scores from predictors that used the same function but different energy-parameter sets. None of these methods, however, combines output from different PDL programs based on similarities between examples and on example-specific information about individual predictors.

CBMP addresses the PLD challenge in VHTS with a meta-prediction method based on case-based reasoning (*CBR*). CBR is a problem-solving paradigm that retrieves and uses knowledge about previously experienced examples (*cases*) to solve a new problem. A recent CBR system, for example, diagnosed a patient based on diagnoses for the most similar previous patients (Pous et al., 2009).

Our new method, CBMP, was inspired by our earlier work on parallel scheduling of constraint satisfaction solvers on a new problem, based on their performance on a set of similar problems (Yun and Epstein, 2012). Both constraint satisfaction and PLD face similar challenges under this approach. They must identify a representative set of similar instances, and they require refined representations for cases and accurate similarity metrics for pairs of cases.

CBMP extends CBR and PLD prediction in several ways. First, it executes extensive offline computation to calculate case descriptions, whose features may differ from those on which the individual predictors rely. In particular, while the individual PLD predictors that CBMP references here all address three-dimensional chemical conformation, CBMP itself gauges case similarity from physiochemical and topological properties derived from two-dimensional chemical structure. The premise is that similar ligands are likely to bind to a protein in a similar way. CBMP also proposes a reliable predictor performance metric, and integrates similarity-based reference-case selection with performance-based predictor selection into a single framework. Finally, CBMP can report its confidence in its prediction, and has greater accuracy on confident cases.

The work reported here takes three PLD tools as scoring functions: eHiTS¹, AutoDock Vina², and AutoDock³. Each has its own strategies for conformational sampling and for scoring. Both AutoDock and AutoDock Vina use a genetic algorithm to search the ligand conformational space. In contrast, eHiTS uses a fragment-based systematic search to sample the conformational space of ligands. AutoDock's scoring function applies a force-field-based approach derived from physical phenomena. AutoDock Vina's empirical scoring functions sum individual energy terms (e.g., Van der Waals, electrostatic), and then train parameters on co-crystallized protein-ligand complexes with experimentally determined binding affinities. Finally, eHiTS combines empirical and knowledge-based scores trained from known protein-ligand complexes. Because of their different algorithms and training data, these methods often have dramatically different performance on the same data set. No single method consistently outperforms the others.

Case-based Scoring with CBMP

Each example here is a chemical compound, represented for CBMP by its *fingerprint*, a boolean feature vector that reports the presence or absence of chemical properties (e.g., whether it is a hydrogen-bond donor, or its topological distance between two atoms lies in some range). This

¹ http://www.simbiosys.ca/ehits/ehits_overview.html

² http://vina.scripps.edu/

³ http://autodock.scripps.edu/

Algorithm 1: CBMP (<i>e</i> , <i>F</i> , <i>C</i> , <i>d</i>)
(1) Select cases $M \subseteq C$ most similar to <i>e</i> under <i>d</i> .
(2) Calculate $s(e,j)$ for all $F_j \in F$.
(3) Combine $s(e, j)$ for all $F_i \in F$ to predict a score for <i>e</i> .

fingerprint includes hundreds of features whose values are readily calculated from such software as openbabel⁴.

Let *e* be a new example for prediction, *C* the set of previously experienced, stored cases, and N(c) the number of 1's in $c \in C$. The similarity metric between an example *e* and a case $c_i \in C$ is defined by the Tanimoto coefficient:

$$d(e, c_i) = N(e \& c_i) / N(e | c_i)$$
(1)

This is the ratio of the number of features present in their intersection to the number of features present in their union.

Let *F* be a set of scoring functions, where each scoring function $F_j \in F$ predicts score s(i, j) on case c_i , and let p(i, j) denote the predictive accuracy of F_j on c_i . CBMP, our case-based meta-predictor for example *e*, case set *C*, metric *d*, and scoring functions *F*, appears in Algorithm 1.

Step 1 in Algorithm 1 assembles M, a set of cases most similar cases to e. In step 2, each scoring function F_j predicts a score for e based on F_j 's predictions on M. Intuitively, experience from a case closer to the new example eshould provide a more reliable prediction for e. Here, therefore, the prediction of F_j for e is calculated as a linear combination of F_j 's scores for all the cases in M:

$$s(e,j) = \sum_{c_i \in M} w_i s(i,j)$$
⁽²⁾

where weight w_i quantifies the similarity between e and c_i . Here w_i is from equation (1), but another d or computation of from properties of e alone would be an alternative.

Step 3 in Algorithm 1 combines the scores from all F_j in F on the cases in M to make a final prediction for e. Intuitively, a prediction from a scoring function that performs better on M should have more influence on the final prediction. Let p(M, j) denote a set-based performance measurement for the overall predictive accuracy of F_j on the cases in M. Rather than treat all cases in M equally, CBMP emphasizes cases more similar to e, again with weight w_i :

$$p(M,j) = \sum_{c \in M} w_i p(i,j)$$
⁽³⁾

There are several possible ways to combine the s(e,j) scores based on multiple predictions p(M, j). Here we use a winner-take-all approach, applicable to both discrete and continuous values. We identify F^* , the $F_j \in F$ that performs best on M, and report its score on e:

$$s(e, F^*) = s(e, \operatorname{argmax}_i p(M, j))$$
(4)

Application to Protein-Ligand Docking

This section tests CBMP on protein-ligand docking with

examples drawn from *DUD* (Directory of Useful Decoys), a set of benchmarks for virtual screening (Huang et al., 2006). A *decoy* is a molecule that is similar to a ligand in its physical properties but dissimilar in its topology. Along with each ligand, DUD includes 36 decoys intended to challenge a PLD algorithm. A good scoring algorithm should predict low binding-energy scores (for molecular stability) on real ligands, but high binding-energy scores for decoys.

Typically, different PLD scoring functions predict on incomparable scales, a concern for a meta-predictor that relies upon multiple scoring functions. We therefore use a simple but robust *rank-regression scoring* mechanism that uniformly maps the raw scores from any $F_j \in F$ to a normalized rank score. The scores from F_j thereby become independent of its scale; they reflect only the preference of F_j for one case over another. More formally, given a set *C* of *n* reference cases, CBMP calculates rank-regression scores as follows. For each $F_j \in F$, CBMP sorts the s(i,j) raw scores for $c_i \in C$ in ascending order, replaces the scores with their rank, and then normalizes that rank in [0,1]. Note that this process assigns smaller scores to higherranked cases, to coincide with the premise that a smaller binding-energy score is better.

Intuitively, a scoring function that accurately distinguishes ligand set *L* from decoy set *D* in set *C* (where $D \cup L = C$) should predict lower scores for ligands and higher scores for decoys. In other words, scoring function F_j is more accurate on ligand *l* only if its prediction for *l* is generally lower than its predictions for *D*. Similarly, F_j is more accurate on decoy *d* only if its prediction for *d* is generally higher than its predictions for *L*. In summary, the accuracy of the algorithm F_j on example c_i is

$$p(i,j) = \begin{cases} \frac{|\{c_k \in D \mid s(c_k,j) > s(c_i,j)\}|}{|\{c_k \in D\}|} & \text{if } c_i \in L \\ \frac{|\{c_k \in L \mid s(c_k,j) < s(c_i,j)\}|}{|\{c_k \in L\}|} & \text{if } c_i \in D \end{cases}$$
(6)

The performance score produced by equation (6) lies in [0,1]. The higher its value, the better the performance.

Empirical Design

Each of our experiments has a predictor predict the score (i.e., binding energy) of a chemical e to a receptor. We examine the predictive accuracy of five predictors: three individual predictors (eHiTS, AutoDock Vina, AutoDock) and two meta-predictors. The meta-predictors are CBMP, where F is those three individual predictors, and RankSum, a consensus scoring method described below.

Each predictor was applied to two receptors from DUD: gpb and pdg. All three individual predictors perform relatively poorly on them, and one, eHiTS, is the worst of the

⁴ http://openbabel.org/wiki/Main Page

three on one but the best on the other. Both receptors therefore together challenge CBMP to choose the individual predictor that will perform best on each chemical.

First, each individual predictor F_j calculated scores s(i,j) for each of the ligands and decoys DUD provides. All three individual predictors almost always returned a score. We eliminated the very few without three scores; this left n = 1901 chemicals for gpb, and n = 5760 for pdg. We then replaced those scores with rank-regression scores, as described in the previous section.

All experiments ran on an 8 GB Mac Pro with a 2.93 GHz Quad-Core Intel Xeon processor. We compare predictor performance on n chemicals with ROC (Receiver Operating Characteristic) analysis, using the R package ROCR. The ROC curves illustrate the tradeoff between true positive and false positive rates, and thereby make explicit a predictor's hit ratio, an important factor in the decision to actually test a likely ligand. (Classification accuracy alone would be less beneficial, because the prevalence of decoys biases the data sets. Simple prediction of every chemical as a decoy would be highly accurate but target no chemicals as worthy of laboratory investigation.)

RankSum is a typical bioinformatics meta-predictor. Each individual predictor ranks chemicals with respect to their rank-regression score. To predict the score on example *e*, RankSum then totals the ranks from the three predictors, where a lower score is better. Note that RankSum requires knowledge of the scores for all chemicals.

For CBMP, we first computed the similarities between all $_{n}C_{2}$ pairs of chemicals, and recorded the five chemicals most similar to each chemical, with their scores. We evaluated the three individual predictors with leave-one-out validation, as follows. In turn, each of the *n* chemicals for a receptor served as the testing example *e*, while the other *n*-1 served as the training cases in *C*. CBMP calculated the

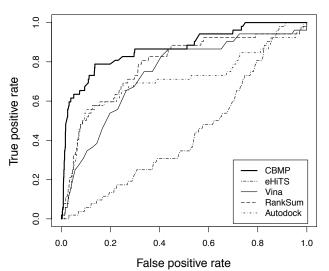


Fig. 2: ROC curves for five PLD predictors on qpb.

|M| cases in *C* most similar to *e*, and used equation (6) to evaluate the accuracy of each predictor across all cases in *M*. CBMP then chose the individual predictor with the best predictive accuracy on *M*, and reported as a score the rank-regression score on *e* from that best individual predictor.

Results and Discussion

We report first on a simple but effective version of Algorithm 1, where *M* is only a single case *c*, the one most similar to *e*. Thus, to predict a score for *e*, CBMP need only compute p(c, j) for each $F_j \in F$. For |M| = 1, the ROC curves in Figures 2 and 3 compare the performance of all five predictors on receptors gpb and pdg, respectively, based on the predictors' scores and DUD's class labels.

CBMP clearly outperforms the other predictors on both receptors. In particular, CBMP outperforms the best individual predictor eHiTS on pdg, even though the majority of its individual predictors perform poorly. In contrast, the performance of RankSum on pdg was considerably worse, because it requires accurate rankings from most of its constituent predictors for satisfactory performance, rankings the individual predictors could not provide. We believe that reliance on similar cases makes CBMP more resilient than consensus scoring to occasional poor predictions from individual predictors. (Of course, were all of *F* consistently poor on all examples, CBMP would not succeed, but we assume that the individual predictors were proved successful to some degree by other researchers.)

Confidence Analysis

In practice, CBMP should vary its confidence about its predictions from one chemical to the next. For example, a chemical may have a set M of closest neighbors that are actually relatively far from it (indicated by small similarity

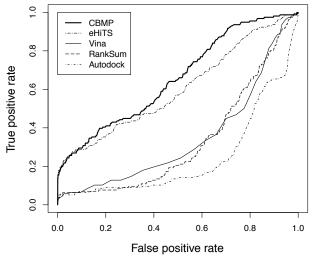


Fig. 3: ROC curves for five PLD predictors on pdg.

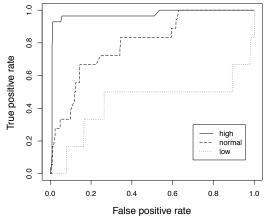


Fig. 4: ROC curves for confidence analysis on gpb.

values). As another example, a chemical may have a neighbor on which individual scoring functions perform poorly. In both situations, CBMP should be less confident about its prediction. Intuitively, if CBMP can categorize individual cases into different levels of confidence, it might improve its performance on the cases where its confidence level is high.

Our confidence analysis considers three kinds of predictions, based on chemical similarity and scoring function accuracy on M. Two chemicals are termed *similar* if and only if their similarity is greater than t_1 (here, 0.8), and *dissimilar* otherwise. A *reliable* predictor is one whose performance, as calculated by equation (6), is greater than t_2 (here, 0.9); otherwise it is *unreliable*. Together t_1 and t_2 define three categories of predictive ability for scoring function F_j to predict on testing example e. A prediction has *high confidence* if e's closest neighbor c is similar to e and F_j is reliable on c. A prediction has *low confidence* if c is dissimilar to e and F_j is unreliable on c. In all other situations cases, a prediction has *normal confidence*.

Figures 4 and 5 isolate the performance of CBMP on these three confidence levels for gpb and pdg, respective-

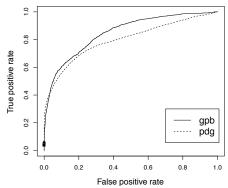
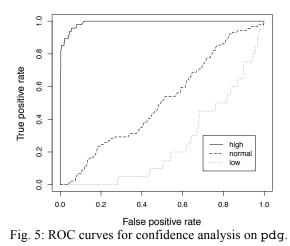


Fig. 6: ROC curves for gpb and pdg based on computed similarity and match/non-match labels of chemical pairs. The marks at lower left correspond to the predictions based only on the minimum chemical similarity score $t_1 = 0.8$.



ly. For gpb, 31.93%, 47.76%, and 20.31% of the chemicals had high, normal, and low confidence, respectively. For pdg, these percentages were 19.41%, 60.89%, and 19.70%. As expected, CBMP performed far better on the high-confidence chemicals for both receptors than it did on the full set. The benefit introduced by the confidence-based classification for pdg is particularly promising: although most candidate scoring functions had unreliable performance, confidence-based CBMP achieved almost perfect prediction on the high-confidence chemicals.

CBMP assumes that a predictor's accuracy on similar chemicals will also be similar. To investigate whether twodimensional chemical similarity alone could predict ligands accurately, we ranked by similarity all pairs of possible chemicals that included at least one ligand for each receptor. A pair of two ligands was a *match*; otherwise, a pair was a *non-match*. Ideally, match pairs should have higher similarity scores than non-match pairs. Figure 6 shows the ROC curve for each receptor, based on the similarity scores and whether or not the pair was a match. Although chemical similarity alone clearly distinguishes ligands from decoys in the DUD benchmark data set, it provides very few likely ligands. CBMP's predictive performance is considerably better than that, especially when CBMP's confidence is high.

Prediction from Larger Similarity Sets

Thus far, we have restricted the size of the similarity set M to 1. Next we consider the impact of larger |M| on CBMP's performance. This time, each scoring function predicts for e with equation (2), and evaluates its performance on M with equation (3). CBMP then used the winner-take-all policy from equation (4) to combine the predicted scores from all three individual predictors. This allows CBMP to consider the overall weighted performance of each predictor or a set of similar cases, and to formulate a weighted performance on those similar cases. Figures 7 and 8 show a clear

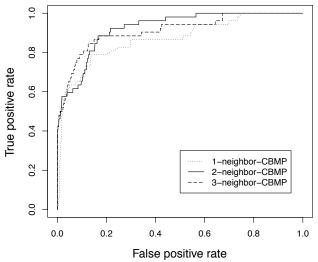


Fig. 7 ROC curves for CBMP with different |M| on gpb.

performance improvement for |M| = 2 on both receptors. For |M| = 3, however, this improvement is at best marginal. Future work will investigate further the impact of the characteristics of the sample space *C* on CBMP's performance.

Conclusions

CBMP is a case-based meta-predictor, applied here to improve compound virtual screening using PLD. Given a domain-specific similarity metric that compensates for individual predictors by its focus on additional relevant features, CBMP is applicable to other bioinformatics and chemoinformatics problems. Examples include two- and three-dimensional protein structure prediction, proteinprotein interaction, protein-nucleotide interaction, diseasecausing mutation, and the functional roles of non-coding DNA. Moreover, random walk or information flow algorithms could improve such a metric in a case-similarity network.

Results here suggest that CBMP outperforms any individual PLD predictor, as well as conventional consensus scoring. Furthermore, a method is proposed to estimate confidence in CBMP predictions. This approach makes it possible to apply PLD to solve real drug-discovery problems. In practice, experimental design can focus on highconfidence predictions, which promise a high success rate.

Acknowledgements

This work was supported in part by the National Science Foundation under grant IIS-1242451.

References

Charifson, P. S., J. J. Corkery, M. A. Murcko and W. P. Walters 1999. Consensus scoring: A method for obtaining improved hit

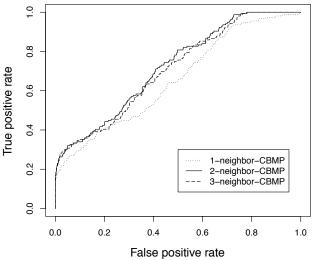


Fig. 8 ROC curves for CBMP with different |M| on pdg.

rates from docking databases of three-dimensional structures into proteins. J. Med. Chem. 42: 5100-5109.

Clark, R. D., A. Strizhev, J. M. Leonard, J. F. Blake and J. B. Matthew 2002. Consensus scoring for Ligand/Protein Interactions. *J. Mol. Graphics Modell*. 20: 281-295.

Fukunishi, H., R. Teramoto, T. Takada and J. Shimada 2008. Bootstrap-based consensus scoring method for protein-ligand docking. *J. Chem. Inf. Model.* 48(5): 988-996.

Huang, N., B. K. Shoichet and J. J. Irwin 2006. Benchmarking Sets for Molecular Docking. J. Med. Chem. 49(23): 6789–6801.

Huang, S.-Y. and X. Zou 2010. Advances and Challenges in Protein-Ligand Docking. *Int. J. Mol. Sci.* 11: 3016-3034.

Miteva, M. A., W. H. Lee, M. O. Montes and B. O. Villoutreix 2005. Fast Structure-Based Virtual Ligand Screening Combining FRED, DOCK, and Surflex. *J. Med. Chem.* 48: 6012-6022.

Morris, G. M., D. S. Goodsell, R. S. Halliday, R. Huey, W. E. Hart, R. K. Belew and A. J. Olson 1998. Automated Docking Using a Lamarckian Genetic Algorithm and Empirical Binding Free Energy Function. *J. Comput. Chem.* 19: 1639-1662.

Pous, C., D. Caballero and B. Lopez 2009. Diagnosing patients with a combination of principal component analysis and case based reasoning. *Int. J. Hybrid Intell. Syst.* 6(2): 111-122.

Trott, O. and A. J. Olson 2010. AutoDock Vina: improving the speed and accuracy of docking with a new scoring function, efficient optimization and multithreading. *J. Comput. Chem.* 31: 455-461.

Wang, R. and S. Wang 2001. How Does Consensus Scoring Work for Virtual Library Screening? An Idealized Computer Experiment. J. Chem. Inf. and Comput. Sci. 41: 1422-1426.

Yun, X. and S. Epstein 2012. Learning Algorithm Portfolios for Parallel Execution. In *Proceedings of the 6th Learning and Intelligent Optimization Conference (LION-2012)*, 323-338. Paris, France.

Zsoldos, Z., D. Reid, A. Simon, B. S. Sadjad and P. A. Johnson 2006. eHiTS: An Innovative Approach to the Docking and Scoring Function Problems. *Current Protein and Peptide Science* 7(5): 421-435.